
5 anime de

110M YACHT. TIMELESS BEAUTY





TECHNOLOGY OF BEAUTY



GANIMEDE - 110M YACHT. TIMELESS BEAUTY - designed by HOT LAB specially for FINCANTIERI YACHTS

FINCANTIERI YACHTS TECHNOLOGY OF BEAUTY.

result of a special synergy of advanced technical, design and construction eye of skilled project managers, combining the best design and production capabilities, perfected over more than two centuries of experience building techniques with managerial expertise at the disposal of discerning owners all types of oceangoing vessel. We infuse into every yacht the passion for who seek excellence, in an open and proactive interaction that is pleasant, quality and a keen eye for detail stemming from the experience of generations flawless and rewarding. of skilled engineers, craftsmen and leaders that are the Fincantieri team. They operate together in sophisticated yards like Muggiano supported by the world's finest yachting subcontractors.

Fincantieri yachts are products of outstanding quality. They are the final Vessels are designed and constructed with precision under the watchful





AN ETHEREAL BEAUTY AT SEA, STRAIGHT FROM GREEK MYTHOLOGY,



Michele Dragoni



Enrico Lumini



Antonio Romano

According to the Greek myth, Ganymede, the most beautiful of mortals, was abducted by Zeus, in the form of an eagle, and brought to Olympus to live with the gods.

From Greek mythology to the sea: the Ganimede concept is based on ethereal, timeless beauty deriving from a combination of zoomorphic shapes inspired by the eagle and how it was represented during the Art Deco and Rationalist period. Streamlined, long lines have been used for the main volumes, stretching it out towards the horizon and creating a powerful contrast with the angular zoomorphic elements.

The resulting effect is one of unique and original harmonious elements that are nonetheless contrasting: 113 metres of pure elegance and beauty.





50 nimede

110M YACHT. TIMELESS BEAUTY

Length overall	113 m
Max beam	15.7 m
Full load draught	4.3 m
Gross tonnage	4250 GRT
No. of decks	6
Owner and guests cabins	7
Owner and guests capacity	12+2
Crew and staff cabins	20
Crew and staff capacity	31

Propulsion system	2 diesel engines driving fixed pitch propellers	
Propulsion engine pow		
Maximum speed (100%	power) abt. 19 kn	
Nautical range at 14 km	abt. 5500 nm	
Generators	4 x abt. 465 kW	
Bow thruster (super si	lent type) 1 x abt. 300 kW	
Stern thruster (super s	ilent type) 1 x abt. 200 kW	
Stabilizers 2 pa	s fixed – at anchor stabilization	
Max tender length	11.0 m	





A STYLISED EAGLE FLYING ELEGANTLY ACROSS THE SEA.


The characteristic shape of the bow recalls the deliberately stylised profile of an eagle's beak.

This theme also appears, in a more or less obvious way, in the interplay of the full and empty spaces that make up and characterise the shape of the decks and windows. The outdoor area set aside for the owner has a large private lounge that connects the two prism-shaped pools, set like precious gems in the hull.

The helipad can be furnished and converted into a recreation area for the owner.

The aft section of the main deck, which is very narrow and features zoomorphic stylistic elements, becomes a terrace that shields part of the beach club from the sun.






LIKE A MAGNIFICENT ITALIAN GARDEN.

The yacht is boarded via the beach club – over 20 metres long – that calls to mind a kind of monumental garden. It connects with the main deck by means of a stately spiral staircase, decorated in a typically Art Deco style and positioned in the centre. The pool is flush with the deck and has a waterfall, reminiscent of the typical water features of an Italian garden. The inspiration behind all this becomes even more apparent by observing the perfect symmetry of the whole.





MAIN DECK



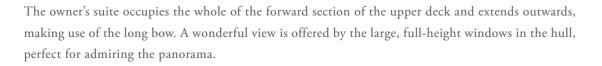
LARGE OPEN-AIR AREAS TO APPRECIATE THE BEAUTY OF THE SEA AT ALL TIMES.


The stern slopes down and houses an innovative beach club concept, providing a neat contrast with the large inside spaces we have seen so far. The areas for the owner and guests are open-air and flush with the deck: the characteristic layout and low partitions remove all visual and structural barriers between the outdoor areas and the sea.



AN EXCLUSIVE WORLD THAT DOMINATES THE HORIZON.







OWNERS CABIN



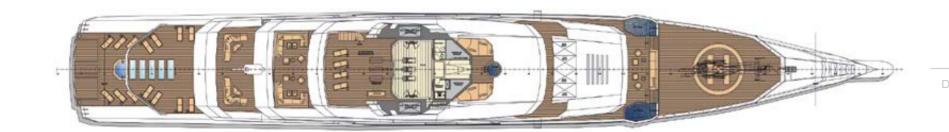
OWNERS BATHROOM

50 mimede

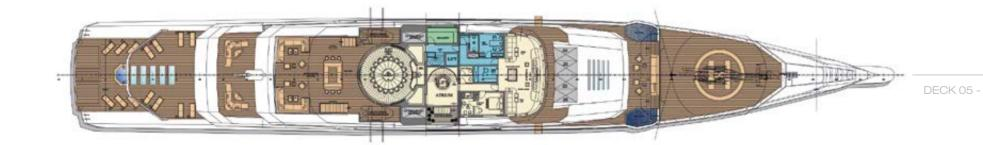
110M YACHT. TIMELESS BEAUTY



SIDE VIEW



06 - SUN DECK















TECHNOLOGY OF BEAUTY